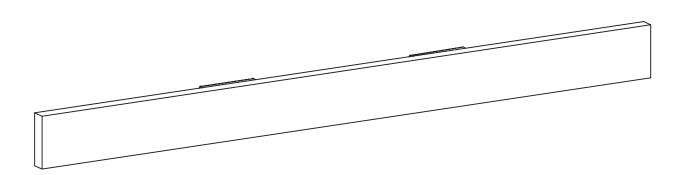
## **ELEVATE SLIDING FRAME FASCIA** ASSEMBLY INSTRUCTIONS



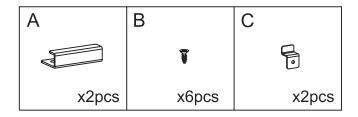
## **Care Instructions:**

We recommend to wipe over with a dry micro-fibre cloth to remove any dust. Avoid using a damp or wet cloth and any cleaning chemicals as this may cause damage to the surface.



## **ELEVATE SLIDING FRAME FASCIA** ASSEMBLY INSTRUCTIONS

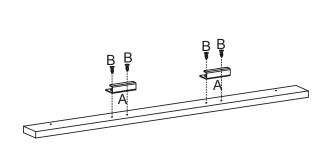
**PARTS LIST** 

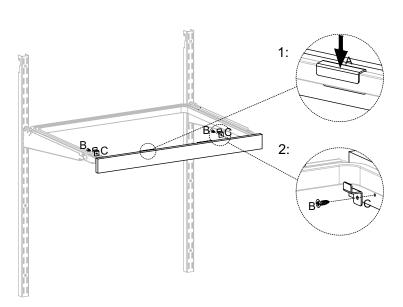


STEP 1

## STEP 2

Hang the Fascia from the Sliding Frame using the two brackets (A) and centre before securing with brackets (C).





flexistorage.com.au flexistorage.co.nz

MADE IN CHINA
Distributed by:
Visy Retail Services Pty Ltd (AU): 1300 734 714
Visy Board Limited (NZ): 0800 443 058