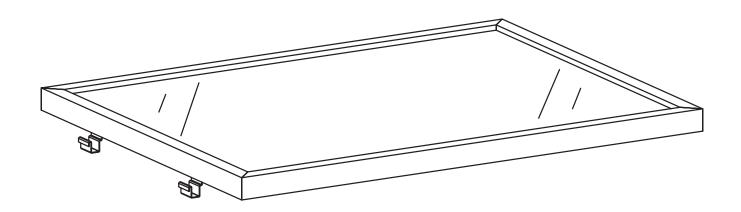




CAUTION! GLASS

This item contains glass – use care when handling to avoid damage or injury.

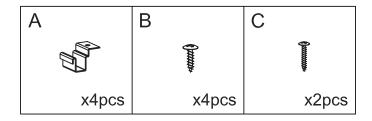


Care Instructions:

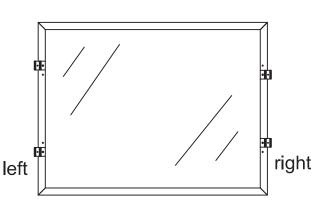
We recommend to wipe over with a dry micro-fibre cloth to remove any dust. Avoid using a damp or wet cloth and any cleaning chemicals as this may cause damage to the surface.

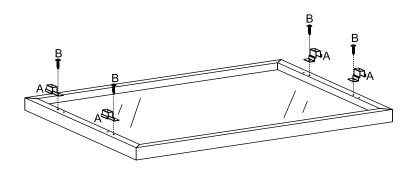


PARTS LIST

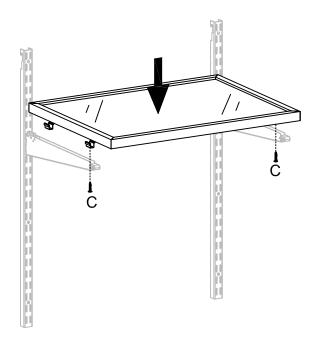


STEP 1

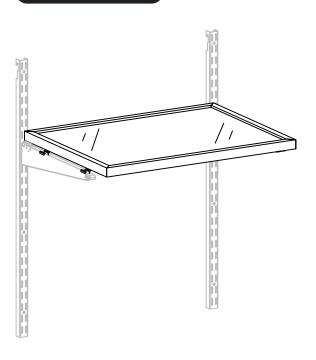




STEP 2

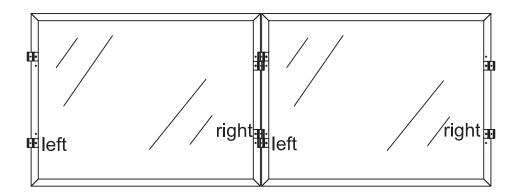


STEP 3

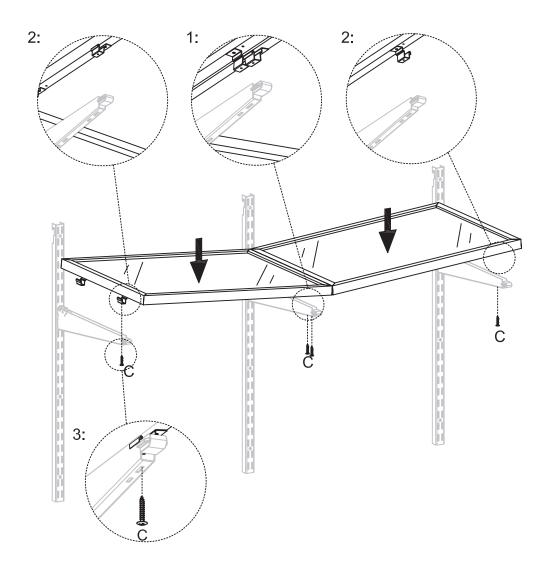




STEP 4



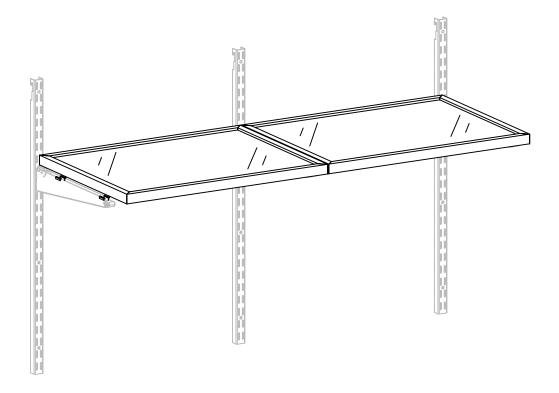
If installing two Glass Shelves side by side, follow steps 1-3 below:







STEP 5



flexistorage.com.au flexistorage.co.nz

MADE IN CHINA
Distributed by:
Visy Retail Services Pty Ltd (AU): 1300 734 714
Visy Board Limited (NZ): 0800 443 058